



# **Cultural Organisations Consultation: Summary report**

This report was created on Friday 24 February 2017 at 12:03.

The consultation ran from 21/12/2016 to 23/01/2017.

# **Contents**

Question 1: What are the main priorities of your organisation?	1
Priorities	1
Question 2: What type of premises do you work from?	2
Premises	2
Security	2
Why no security	2
Question 3: Which areas of support or advice might you need to enable you to flourish in Southwark?	3
Support/advice required	3
Support/advice other	3
Question 4: Where are you looking to increase funding streams from next year?	3
Funding streams	3
Funding streams other	4
Question 5: Who is your target market?	4
Audience	4
Other (please state)	5
Question 6: What challenges do you face in accessing your target market?	5
Challenges	5
Question 7: Do you work with young people?	5
Work w/ young people	5
Young people types	5
Young people roles other	6
Question 8: Do you use volunteers?	6
Work w/ volunteers	6
Type of volunteers	6
Other (please specify)	6
Question 9: Do you hire apprentices or interns?	6
Hire apprentices	6
Why no apprentices/interns	7
Question 10: How can we create the best possible environment in Southwark for graduates, businesses and new jobs in the	7
creative sector to thrive?	
Environment	7
Question 11: What is your long term aspiration as an organisation / individual in the creative sector?	7
Goal	7
Question 12: What do you think the 3 priorities should be for the arts and cultural sector?	7
Key ingredients	7
Question 13: Is there anything else you would like to tell us?	7
Anything else	7
Question 14: Please tell us more about your organisation, if you are willing to.	7
Organisation name	7

# Question 1: What are the main priorities of your organisation?

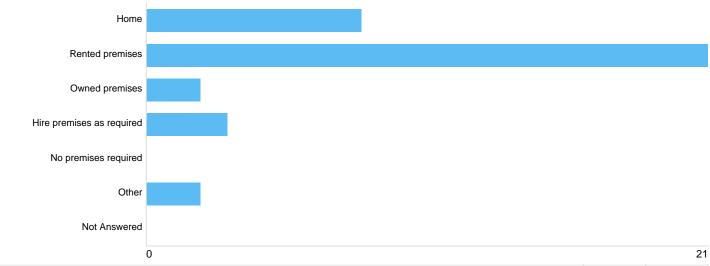
# **Priorities**

There were 36 responses to this part of the question.



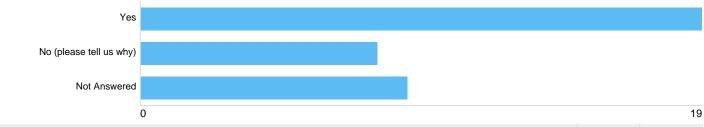
# Question 2: What type of premises do you work from?

#### **Premises**



Option	Total	Percent
Home	8	22.22%
Rented premises	21	58.33%
Owned premises	2	5.56%
Hire premises as required	3	8.33%
No premises required	0	0%
Other	2	5.56%
Not Answered	0	0%

#### Security



Option	Total	Percent
Yes	19	52.78%
No (please tell us why)	8	22.22%
Not Answered	9	25.00%

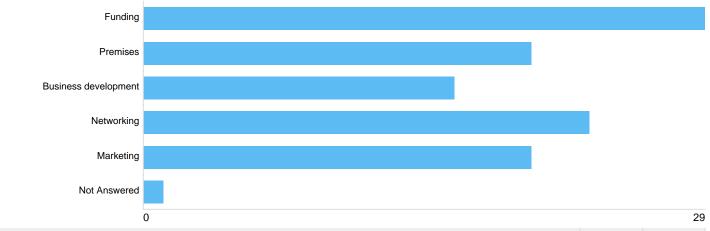
#### Why no security

There were 12 responses to this part of the question.



# Question 3: Which areas of support or advice might you need to enable you to flourish in Southwark?

#### Support/advice required



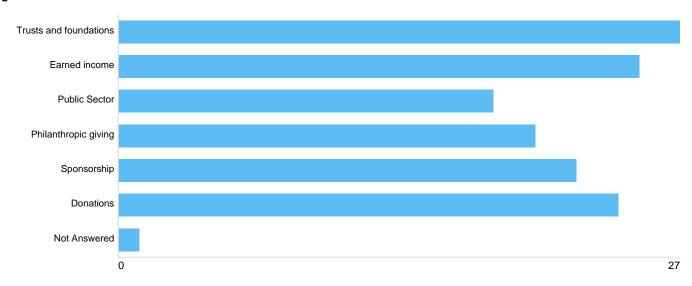
Option	Total	Percent
Funding	29	80.56%
Premises	20	55.56%
Business development	16	44.44%
Networking	23	63.89%
Marketing	20	55.56%
Not Answered	1	2.78%

#### Support/advice other

There were **7** responses to this part of the question.

# Question 4: Where are you looking to increase funding streams from next year?

# Funding streams





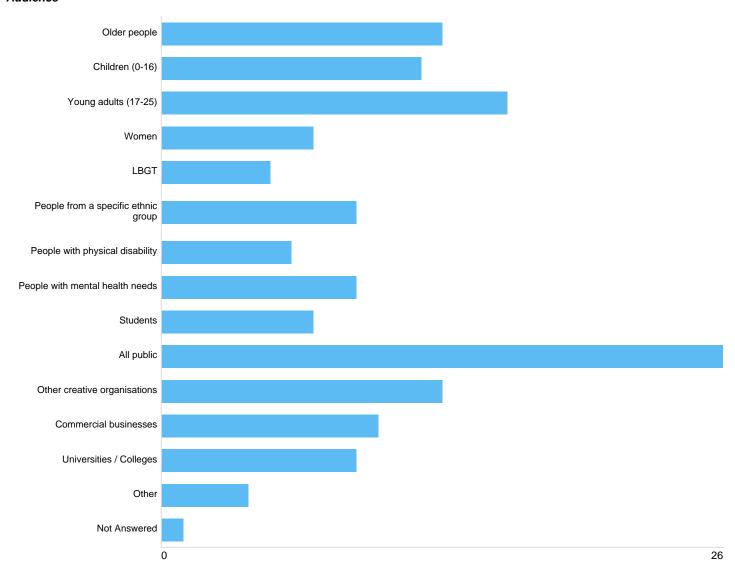
Option	Total	Percent
Trusts and foundations	27	75.00%
Earned income	25	69.44%
Public Sector	18	50.00%
Philanthropic giving	20	55.56%
Sponsorship	22	61.11%
Donations	24	66.67%
Not Answered	1	2.78%

#### Funding streams other

There were 4 responses to this part of the question.

# Question 5: Who is your target market?

#### Audience







Option	Total	Percent
Older people	13	36.11%
Children (0-16)	12	33.33%
Young adults (17-25)	16	44.44%
Women	7	19.44%
LBGT	5	13.89%
People from a specific ethnic group	9	25.00%
People with physical disability	6	16.67%
People with mental health needs	9	25.00%
Students	7	19.44%
All public	26	72.22%
Other creative organisations	13	36.11%
Commercial businesses	10	27.78%
Universities / Colleges	9	25.00%
Other	4	11.11%
Not Answered	1	2.78%

# Other (please state)

There were  ${\bf 8}$  responses to this part of the question.


# Question 6: What challenges do you face in accessing your target market?

#### Challenges

There were **34** responses to this part of the question.

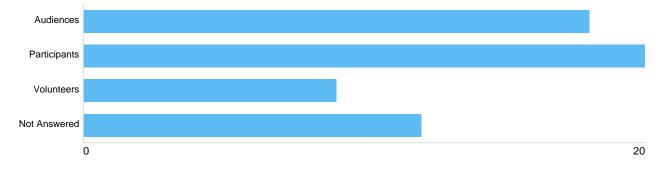
# Question 7: Do you work with young people?

#### Work w/ young people



Option	Total	Percent
Yes	29	80.56%
No	6	16.67%
Not Answered	1	2.78%

#### Young people types







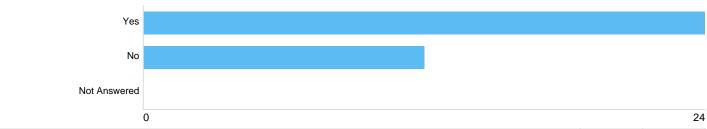
Option	Total	Percent
Audiences	18	50.00%
Participants	20	55.56%
Volunteers	9	25.00%
Not Answered	12	33.33%

#### Young people roles other

There were 8 responses to this part of the question.

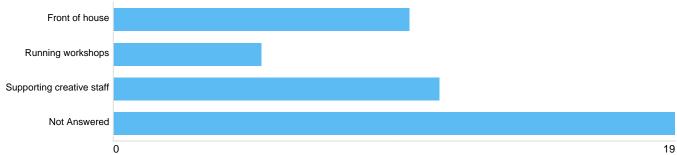
# Question 8: Do you use volunteers?

#### Work w/ volunteers



Option	Total F	Percent
Yes	24 6	6.67%
No	12 3	33.33%
Not Answered	0 0	)%

#### Type of volunteers



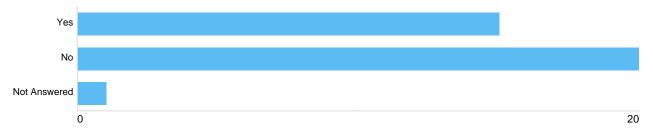
Option	Total	Percent
Front of house	10	27.78%
Running workshops	5	13.89%
Supporting creative staff	11	30.56%
Not Answered	19	52.78%

# Other (please specify)

There were 11 responses to this part of the question.

# Question 9: Do you hire apprentices or interns?

# Hire apprentices





Option	Total	Percent
Yes	15	41.67%
No	20	55.56%
Not Answered	1	2.78%

#### Why no apprentices/interns

There were 24 responses to this part of the question.

Question 10: How can we create the best possible environment in Southwark for graduates, businesses and new jobs in the creative sector to thrive?

#### **Environment**

There were 33 responses to this part of the question.

Question 11: What is your long term aspiration as an organisation / individual in the creative sector?

#### Goal

There were 35 responses to this part of the question.

Question 12: What do you think the 3 priorities should be for the arts and cultural sector?

#### Key ingredients

There were **36** responses to this part of the question.

Question 13: Is there anything else you would like to tell us?

#### Anything else

There were 17 responses to this part of the question.

Question 14: Please tell us more about your organisation, if you are willing to.

#### Organisation name

There were 24 responses to this part of the question.